
## SKKD 40F, SKMD 40F



# SEMIPACK<sup>®</sup> 1

### **Fast Diode Modules**

SKKD 40F SKMD 40F

#### **Features**

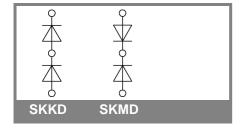
- Heat transfer through ceramic isolated metal baseplate
- Hard soldered joints for high reliability
- SKKD half bridge connection; SKMD centre tap connection, common cathode
- UL recognized, file no. E 63 532

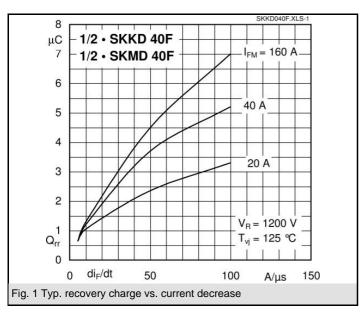
### **Typical Applications**

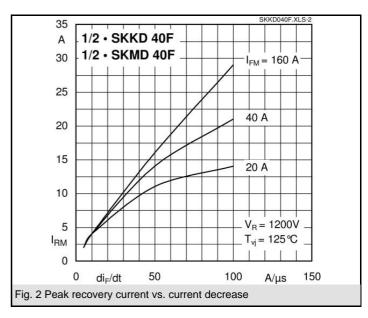
- Self-commutated inverters
- DC choppers
- AC motor speed control
- Inductive heating
- Uninterruptible power supplies
- · Electronic welders
- General power switching application

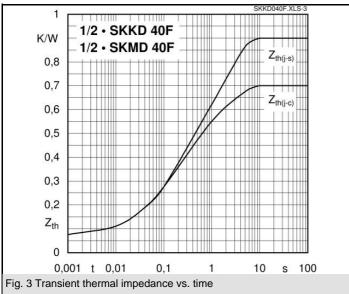
$V_{RSM}$	$V_{RRM}$	I <sub>FRMS</sub> = 110 A (maximum value for continuous operation)		
V	V	$I_{FAV} = 40 \text{ A (sin. } 180^{\circ}; 50 \text{Hz}; T_{c} = 80 ^{\circ}\text{C})$		
400	400	SKKD 40F04	SKMD 40F04	
600	600	SKKD 40F06	SKMD 40F06	
800	800	SKKD 40F08	SKMD 40F08	
1000	1000	SKKD 40F10	SKMD 40F10	

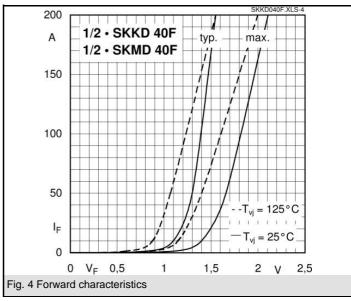
Symbol	Conditions	Values	Units
I <sub>FAV</sub>	sin. 180; T <sub>c</sub> = 85 (100) °C	37 (25)	А
I <sub>FSM</sub>	T <sub>vi</sub> = 25 °C; 10 ms	1100	Α
	T <sub>vi</sub> = 125 °C; 10 ms	940	Α
i²t	$T_{vj}^{3} = 25 ^{\circ}\text{C}; 8,3 \dots 10 \text{ms}$	6000	A²s
	T <sub>vj</sub> = 125 °C; 8,3 10 ms	4400	A²s
V <sub>F</sub>	T <sub>vi</sub> = 25 °C; I <sub>F</sub> = 150 A	max. 2	V
$V_{(TO)}$	T <sub>vi</sub> = 125 °C	max. 1,2	V
r <sub>T</sub>	T <sub>vi</sub> = 125 °C	max. 4	mΩ
$I_{RD}$	$T_{vj} = 25 \text{ °C}; V_{RD} = V_{RRM}$	max. 0,5	mA
$I_{RD}$	$T_{vj}$ = 125 °C; $V_{RD}$ = $V_{RRM}$	max. 50	mA
Q <sub>rr</sub>	T <sub>vi</sub> = 125 °C, I <sub>F</sub> = 100 A,	3	μC
I <sub>RM</sub>	-di/dt = 30 A/µs, V <sub>R</sub> = 30 V	10	Α
t <sub>rr</sub>		600	ns
E <sub>rr</sub>		0,05	mJ
R <sub>th(j-c)</sub>	per diode / per module	0,7 / 0,35	K/W
R <sub>th(c-s)</sub>	per diode / per module	0,2 / 0,1	K/W
T <sub>vj</sub>		- 40 <b>+</b> 125	°C
T <sub>stg</sub>		- 40 <b>+</b> 125	°C
V <sub>isol</sub>	a. c. 50 Hz; r.m.s.; 1 s / 1 min.	3600 / 3000	V~
M <sub>s</sub>	to heatsink	5 ± 15 %	Nm
Mt	to terminals	3 ± 15%	Nm
а		5 * 9,81	m/s²
m	approx.	120	g
Case	SKKD	A 10	
	SKMD	A 11	

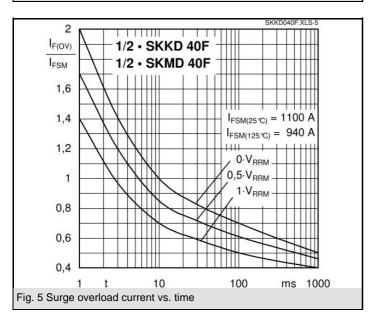




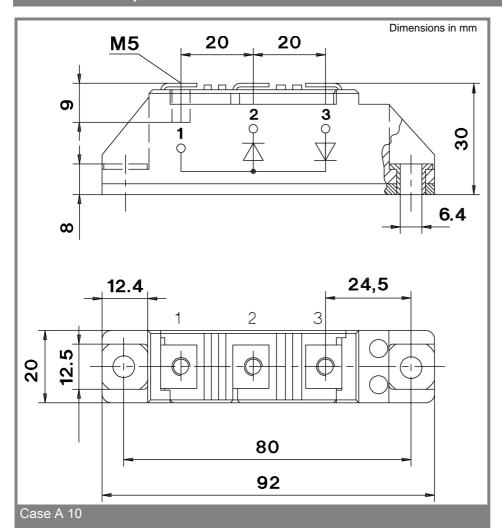


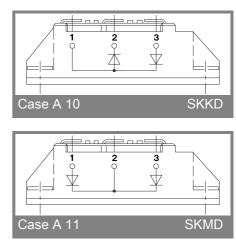






## SKKD 40F, SKMD 40F





This technical information specifies semiconductor devices but promises no characteristics. No warranty or guarantee expressed or implied is made regarding delivery, performance or suitability.

3 29-06-2009 DIL © by SEMIKRON